System 46

RF/Microwave Switch System Data Sheet 32-channel. Unterminated



Flexible Solutions in a Compact Package

The S46 Microwave Switch System is designed to simplify the automated switching needed to test a wide range of telecommunications products and devices. The S46 can control 32 relay contacts in a package as small as a 2U high (3.5 in) full-rack enclosure. Standard configurations make it simple to select a system that meets the specifications of the testing application without the expense of unnecessary switches or other features. This "just what you need and no more" design philosophy allows S46 systems to provide outstanding price/performance value.

The enclosures used in standard S46 configurations can accommodate eight SPDT unterminated coaxial microwave relays and four multi-pole, unterminated, coaxial microwave relays. Any of these multi-pole unterminated relays can be one of the following relay types: SP4T or SP6T. S46 switching systems can be used as multiplexers, matrices, independent relays, or a combination of configurations. To order a standard system, simply select the number of relays and their location on the front panel. As test requirements change, relays can be easily added to the system to create a new switch configuration.

Frequency Range

To accommodate the rapidly evolving test requirements in RF/microwave applications, the S46 has ordering provisions for frequency ranges up to $40 \, \mathrm{GHz}$. Configuration options include DC to $18 \, \mathrm{GHz}$, DC to $26.5 \, \mathrm{GHz}$, and DC to $40 \, \mathrm{GHz}$.

Simple Operation

The S46 switch system's 32 control channels can be operated via the IEEE-488 interface bus with a minimal set of instructions. This small instruction set ensures the system can be set up and running quickly. Front panel LEDs indicate the status of all relay contacts continuously to allow the user to monitor system operation easily.

Excellent Microwave Switching Performance

Keithley's experience and partnerships with leading manufacturers in the microwave relay industry allow Keithley to offer the lowest insertion loss, VSWR, and crosstalk performance specifications available. Low-loss, semi-flexible RF cables are available as accessories to maximize signal integrity.

Maximum System Up-Time and Enhanced System Performance

The S46 controller automatically counts relay contact closures to allow equipment maintenance personnel to assess when the relays are nearing the end of their mechanical life. In this way, preventive maintenance can be performed in a timely way during scheduled shutdowns, avoiding unplanned shutdowns and the resulting loss of production time.

In addition to counting contact closures, the S46 has a portion of its memory available to store S-parameters or calibration constants for each relay contact or each pathway. If a specific performance parameter is critical, such as Voltage Standing Wave Ratio (VSWR) or insertion loss, the parameter can be stored in memory for use in trend analysis between scheduled maintenance shutdowns. Stored parameters can also be used for compensation to enhance accuracy during RF measurements.

KEY FEATURES

- Compact RF/microwave switching system only 2U high
- Built-in contact closure counter to monitor switch cycles
- Standard configuration allows up to 32 channels of switching
- Simple control with built-in GPIB/IEEE-488 interface bus
- Channel characterization data storage
- Frequency ranges up to 40GHz

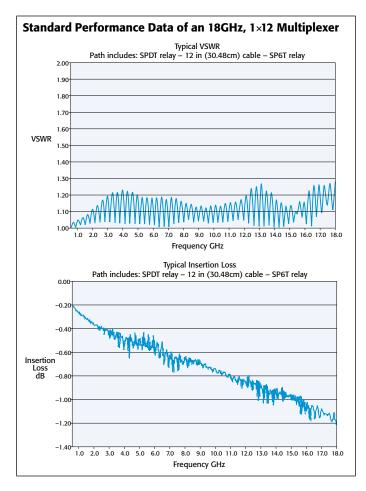
APPLICATIONS

- Cellular and cordless phones
- Specialized mobile radios
- Base stations
- Specialized antenna systems
- RF components, including RFICs
- Wireless peripherals, including Bluetooth devices
- Broadband wireless transceivers
- High speed digital communications, including SONET speeds 3Gbps and 10Gbps



System 46 RF/Microwave Switch System

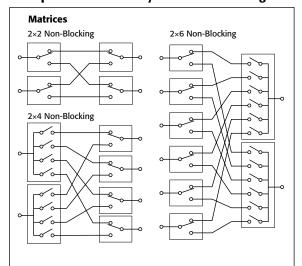
32-channel, Unterminated

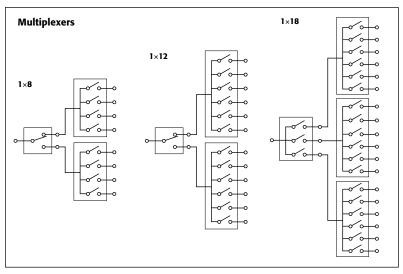


ACCESSORIES AVAILABLE

CABLING					
S46-SMA-0.5	DC-18GHz, Low Loss, Semi-Flex SMA-SMA Cable Assembly, 0.152m (6 in.)				
S46-SMA-1	DC-18GHz, Low Loss, Semi-Flex SMA-SMA Cable Assembly, 0.305m (12 in.)				
S46-SMA-1.7	DC-18GHz, Low Loss, Semi-Flex SMA-SMA Cable Assembly, 0.518m (20.4 in.)				
S46-SMA26-0.5	DC-26.5GHz, Low Loss, Semi-Flex SMA-SMA Cable Assembly, 0.152m (6 in.)				
S46-SMA26-1	DC-26.5GHz, Low Loss, Semi-Flex SMA-SMA Cable Assembly, 0.305m (12 in.)				
S46-SMA26-1.7	DC–26.5GHz, Low Loss, Semi-Flex SMA-SMA Cable Assembly, $0.518m\ (20.4\ in.)$				
TL-24	SMA Cable Torque Wrench				
SWITCH KITS					
S46-SPDT-KIT	Standard Performance 18GHz Unterminated SPDT Relay and Control Cable Assembly				
S46-SP4T-KIT	Standard Performance 18GHz Unterminated SP4T Relay and Control Cable Assembly				
S46-SP6T-KIT	Standard Performance 18GHz Unterminated SP6T Relay and Control Cable Assembly				
S46-SPDT-KIT-R	High Performance 18GHz Unterminated SPDT Relay and Control Cable Assembly				
S46-SP4T-KIT-R	High Performance 18GHz Unterminated SP4T Relay and Control Cable Assembly				
S46-SP6T-KIT-R	High Performance 18GHz Unterminated SP6T Relay and Control Cable Assembly				
S46-SPDT-KIT-26	High Performance 26.5GHz Unterminated SPDT Relay and Control Cable Assembly				
S46-SP4T-KIT-26	High Performance 26.5GHz Unterminated SP4T Relay and Control Cable Assembly				
S46-SP6T-KIT-26	High Performance 26.5GHz Unterminated SP6T Relay and Control Cable Assembly				
S46-SPDT-KIT-40	High Performance 40GHz Unterminated SPDT Relay and Control Cable Assembly				
S46-SP4T-KIT-40	High Performance 40GHz Unterminated SP4T Relay and Control Cable Assembly				
S46-SP6T-KIT-40	High Performance 40GHz Unterminated SP6T Relay and Control Cable Assembly				

Examples of Standard System Switch Configurations





 $\textbf{MAXIMUM CONFIGURATION:} \ (8) - Unterminated \ SPDT \ relays. \ (4) - Unterminated \ multi-pole \ relays \ (SP4T, SP6T).$



System 46 RF/Microwave Switch System

32-channel, Unterminated



Specifying Standard S46 Model Numbers

ACCESSORIES SUPPLIED

Power cord, instruction manual, and rack mount kit

GENERAL INFORMATION

CONTACT CLOSURE COUNTERS:

1 counter per channel, up to 10 million counts each, maintained in non-volatile memory.

NON-VOLATILE STORAGE:

32 separate locations; each location up to 68 bytes long, for user-definable channel and system parameters.

NUMBER OF RELAY CONTROL

LINES: 32, each open collector driver capable of 300mA sink current (max.).

INTERFACE: GPIB (IEEE-488.2) and SCPI.

INDICATORS: Power, relay position status, and error LED.

POWER: 100–240VAC, 50/60Hz.

MAXIMUM COMMON MODE: 42V peak, any terminal to earth.

ENVIRONMENT: Operating: 0° to 40°C, up to 35°C < 80% RH. Storage: -25° to 65°C.

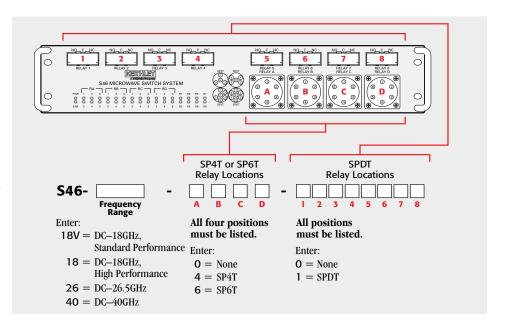
EMC: Conforms to European Union Directive 89/336/EEC.

SAFETY: Conforms with European Union Directive 73/23/EEC.

DIMENSIONS: 89mm high × 485mm wide × 370mm. deep

 $(3.5" \times 19" \times 14.563").$

SHIPPING WEIGHT: 13kg (28 lbs).



Multipole Relay Locations A–D: Enter a "4" for an SP4T relay or a "6" for SP6T relay in the required location. Enter a "0" in unused multi-pole locations. There must be digits in all four positions.

SPDT Relay Locations 1–8: Enter a "1" for an SPDT relay in the required location. Enter a "0" in unused multi-pole locations. There must be digits in all eight positions.

Example 1: Model Number S46-18V-0604-00101100

Includes: SP6T in position B, SP4T in position D, SPDTs in positions 3, 5, and 6. Frequency range "18V," standard performance DC–18GHz.

Example 2: Model Number S46-26-0440-11100000

Includes: SP4T in positions B and C, SPDTs in positions 1, 2, and 3. Frequency range "26," high performance DC–26.5GHz.

Unterminated Relay Specifications

Option FREQUENCY RANGE		18V	18	26	40
		Std. Performance	High Performance		
		DC-18 GHz	DC-18 GHz	DC-26.5 GHz	DC-40 GHz
CONNECTOR TYPE	SPDT	SMA	SMA	SMA	SMA 2.9
	SP4T, SP6T	SMA	SMA	SMA 2.9	SMA 2.9
IMPEDANCE		50Ω	50Ω	50Ω	50Ω
CONTACT LIFE	SPDT	2 × 10 ⁶	1×10^{7}	1×10^{7}	1×10^{7}
	SP4T, SP6T	2×10^{6}	5×10^{6}	2×10^{6}	2×10^{6}
VSWR (max.)		DC-6 GHz: 1.25	DC-3 GHz: 1.20	DC-6 GHz: 1.30	DC-6 GHz: 1.30
		6-12 GHz: 1.40	3-8 GHz: 1.30	6-12.4 GHz: 1.40	6-12.4 GHz: 1.40
		12-18 GHz: 1.50	8-12.4 GHz: 1.40	12.4-18 GHz: 1.50	12.4-18 GHz: 1.50
			12.4-18 GHz: 1.50	18-26.5 GHz: 1.70	18-26.5 GHz: 1.70
					26.5-40 GHz: 2.20
INSERTION LOSS (max.) dB		DC-6 GHz: 0.2	DC-3 GHz: 0.2	DC-6 GHz: 0.2	DC-6 GHz: 0.2
		6-12 GHz: 0.4	3-8 GHz: 0.3	6-12.4 GHz: 0.4	6-12.4 GHz: 0.4
		12-18 GHz: 0.5	8-12.4 GHz: 0.4	12.4-18 GHz: 0.5	12.4-18 GHz: 0.5
			12.4-18 GHz: 0.5	18-26.5 GHz: 0.7	18-26.5 GHz: 0.7
					26.5-40 GHz: 1.1
ISOLATION (min.) dB	3	DC-6 GHz: 70	DC-3 GHz: 80	DC-6 GHz: 70	DC-6 GHz: 70
, ,		6-12 GHz: 60	3-8 GHz: 70	6-12.4 GHz: 60	6-12.4 GHz: 60
		12-18 GHz: 60	8-12.4 GHz: 60	12.4-18 GHz: 60	12.4-18 GHz: 60
			12.4-18 GHz: 60	18-26.5 GHz: 55	18-26.5 GHz: 55
					26.5-40 GHz: 50
ACTUATION TIME (m					
	SPDT	20	10	10	10
	SP4T, SP6T	15	15	15	15



Contact Information:

Australia* 1 800 709 465

Austria 00800 2255 4835

Balkans, Israel, South Africa and other ISE Countries +41 52 675 3777

Belgium* 00800 2255 4835

Brazil +55 (11) 3759 7627

Canada 1 800 833 9200

Central East Europe / Baltics +41 52 675 3777

Central Europe / Greece +41 52 675 3777

Denmark +45 80 88 1401

Finland +41 52 675 3777

France* 00800 2255 4835

Germany* 00800 2255 4835

Hong Kong 400 820 5835

India 000 800 650 1835

Indonesia 007 803 601 5249

Italy 00800 2255 4835

Japan 81 (3) 6714 3086

Luxembourg +41 52 675 3777

Malaysia 1 800 22 55835

Mexico, Central/South America and Caribbean 52 (55) 56 04 50 90

Middle East, Asia, and North Africa +41 52 675 3777

The Netherlands* 00800 2255 4835

New Zealand 0800 800 238

Norway 800 16098

People's Republic of China 400 820 5835

Philippines 1 800 1601 0077

Poland +41 52 675 3777

Portugal 80 08 12370

Republic of Korea +82 2 6917 5000

Russia / CIS +7 (495) 6647564

Singapore 800 6011 473

South Africa +41 52 675 3777

Spain* 00800 2255 4835

Sweden* 00800 2255 4835

Switzerland* 00800 2255 4835

Taiwan 886 (2) 2656 6688

Thailand 1 800 011 931

United Kingdom / Ireland* 00800 2255 4835

USA 1 800 833 9200

Vietnam 12060128

* European toll-free number. If not accessible, call: +41 52 675 3777



