

PROGRAMMABLE DC POWER SUPPLY MODEL 62000P SERIES

Chroma's Programmable DC Power Supplies 62000P Series offer many unique advantages for ATE integration and testing. These advantage include a constant power operating envelope, precision readback of output current and voltage, output trigger signals as well as the ability to create complex DC transients waveforms to test device behavior to spikes, drops, and other voltage deviations. Designed for automated testing DC-DC converters and similar products, the 62000P sets a new standard for high accuracy programmable DC supplies.

The 62000P Series includes 12 different models ranging from 600W to 5000W, up to 120A and up to 600V. Due to their constant power operating envelope a single instrument can provide both high voltage/low current AND low voltage/high current thereby reducing the number of supplies needed in typical ATE applications.

The 62000P Series also includes 16 bit readback capability for accurate voltage and current readings. This means systems no longer need complex shunt/multiplexers to make accurate readings of the UUT's input parameters. The instruments also include I/O ports providing 8 bit TTLs, DC-ON, fault output signal and remote inhibit as well as a output trigger signal for system timing measurements.

Another unique capability of the 62000P Series supplies is their ability to create complex DC transient waveforms. This capability allows devices to be tested to DC voltage dropouts, spikes and other voltage variations making them an ideal choice for airborne device testing, inverter testing and other devices which will experience voltage interrupts. Applications include DC/DC Converter & Inverter voltage drop test, engine start-up simulation, battery automated charging, electronic product life cycle test, and etc.

USB











MODEL 62000P SERIES

KEY FEATURES

- Wide range of Voltage & Current
 Combinations with Constant Power
- Voltage range : 0 ~ 600V Current range : 0 ~ 120A

Power Range : 600W, 1200W, 2400W,

5000W

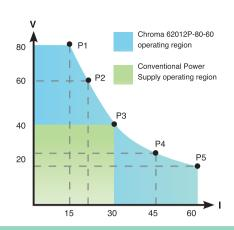
- Digital Encoder Knobs, Keypad and Function Keys
- Power Factor Correction (0.95)
- High-speed Programming
- Precision V&I Measurements
- Current Sharing for Parallel Operation with Master/Slave Control
- Voltage Ramp Function : Time Range (5ms~99hours)
- Auto Sequencing Programming : 10 Programs / 100 Sequences / 8 bit TTL
- Voltage & Current Slew Rate Control
- OVP, Current Limit, Thermal Protection
- Remote sense, 5V Line Loss Compensation
- APG (Analog Programmable Interface) with Isolated Analog Interface Card
- Optional GPIB Control with SCPI
- Optional Ethernet/LXI interface
- Standard RS-232 & USB Interface
- LabView and Labwindows
- CE Certified





WIDE OPERATING REGION WITH CONSTANT POWER

The 62000P Series supplies offer a wide operating region. For example, the output specification for model 62012P-80-60 is 1200W/80V/60A, it allows operating flexibly in various combinations as shown in the figure at the right. As shown conventional power supplies provide the same rated current at all output voltages, however, the 62000P provides greater current at lower output voltages. This means both low voltage/high current and high voltage/low current UUTs can be tested using a single supply avoiding the for multiple supplies saving cost and space within typical ATE systems.



MASTER/SLAVE PARALLEL & SERIAL CONTROL

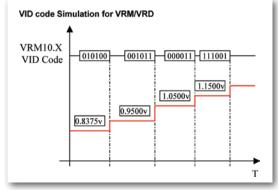
When high power is required, it is common to connect two or more power supplies in parallel or series. The 62000P Series supplies have a smart Master / Slave control mode making series/parallel operation fast and simple. In this mode the master scales values and downloads data to slave units so programming is simple and current sharing automatic.



PROGRAMMING SEQUENCES APPLICATIONS

The 62000P Series supplies allow for 100 user programmable sequences with time settings ranging from 5ms to 15000s, voltage / current slew rate control and 8 bit TTL output for automated test applications. Applications include DC/DC Converter & Inverter voltage dropout testing, engine start-up simulation, battery automated charging, product life cycle testing and airborne avionics testing.

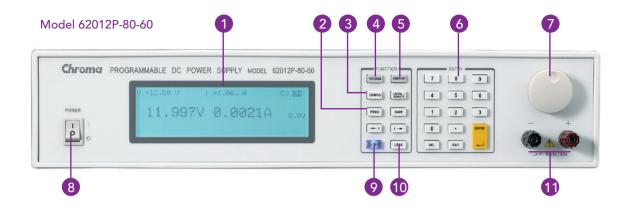




The 62000P Supplies provide 8 output TTL bits with timing control. These control lines can be used for VID control of VRM or to control other discrete signals.

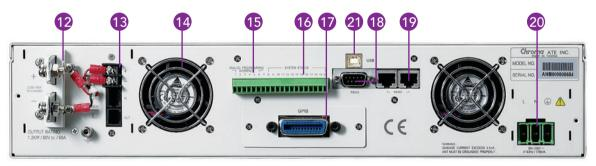


62050P-100-100



1. LCD Display	Display setting, readings and operating status		
2. PROG Key	Program the sequence		
3. CONFIG Key	Set the system configuration		
4. VOLTAGE Key	Set the output voltage		
5. CURRENT Key	Set the output current limit		
6. NUMERIC Key	Set the data		
7. ROTARY Key	Adjust the V&I and set the parameter		
8. POWER Switch			
9. OUTPUT Key	Enable or disable the output		
10. LOCK Key	Lock all settings		
11. OUTPUT Terminal	Connect the output cable to a UUT		

Model 62012P-80-60



12. OUTPUT Terminal	Connect the output cable to a UUT		
13. Sense Terminal	Connect the UUT for voltage compensation		
14. System Fan			
15. Analog programming interface	For analog level to program and monitor output voltage & current		
16. System I/O port	Send 8 bit TTL, DC-ON, fault output signal and remote inhibit		
	and trigger input signal		
17. GPIB Connector(Optional)	GPIB & Ethernet (alternative)		
18. RS-232 Connector			
19. RS-485 Connector	For master/slave control		
20. AC Input Terminal			
04 1100 0			


21. USB Connector

ELECTRICAL SPECIFICATIONS -1

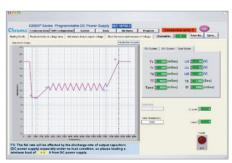
Model	62006P-30-80	62006P-100-25	62006P-300-8	62012P-40-120	62012P-80-60	62012P-100-50
Output Ratings						
Output Voltage	0~30V	0~100V	0~300V	0-40V	0~80V	0~100V
Output Current	0~80A	0~25A	0~8A	0-120A	0~60A	0~50A
Output Power	600W	600W	600W	1200W	1200W	1200W
Line Regulation						
Voltage	0.01%+2mV	0.01%+6mV	0.01%+18mV	0.01%+2mV	0.01%+8mV	0.01%+10mV
Current	0.01%+25mA	0.01%+5mA	0.03%+20mA	0.01%+25mA	0.01%+10mA	0.01%+12mA
Load Regulation						
Voltage	0.01%+3mV	0.01%+10mV	0.01%+50mV	0.01%+3mV	0.01%+12mV	0.01%+18mV
Current	0.01%+10mA	0.01%+5mA	0.03%+40mA	0.01%+10mA	0.01%+20mA	0.01%+28mA
Voltage Measurement	·		·		·	
Range	6V/30V	20V/100V	60V/300V	8V/40V	16V/80V	20V/100V
Accuracy	0.05% + 0.05%F.S.	0.05% + 0.05%F.S.	0.05% + 0.05%F.S.	0.05% + 0.05%F.S.	0.05% + 0.05%F.S.	0.05% + 0.05%F.S.
Current Measurement						
Range	16A/80A	5A/25A	1.6A/8A	24A / 120A	12A/60A	10A/50A
Accuracy	0.1% + 0.2%F.S.	0.1% + 0.2%F.S.	0.1% + 0.1%F.S.	0.1% + 0.1%F.S	0.1% + 0.1%F.S.	0.1% + 0.1%F.S.
Output Noise (0 ~ 20M						
Voltage Ripple (P-P)	60 mV	85 mV	580 mV	90 mV	100 mV	100 mV
Voltage Ripple (rms)	8 mV	10 mV	80 mV	10 mV	10 mV	15 mV
Current Ripple (rms)	60 mA	10 mA	60 mA	120 mA	30 mA	20 mA
OVP Adjustment	110% of Vset to	110% of Vset to	110% of Vset to	110% of Vset to	110% of Vset to	110% of Vset
Range	110% of Vmax	110% of Vmax	110% of Vmax	110% of Vmax	110% of Vmax	to 110% of Vmax
Slew Rate Range		,			,	
Voltage	0.001V - 5V/ms	0.001V - 10V/ms	0.01V - 10V/ms	0.001V - 5V/ms	0.001V - 10V/ms	0.001V - 10V/ms
Current	0.001A - 1A/ms	0.001A - 1A/ms	0.001A - 1A/ms	0.001A - 1A/ms	0.001A - 1A/ms	0.001A - 1A/ms
Programming Respons	e Time (Typical)					
Rise Time		40		_	_	40
(Full & No Load)	6 ms	10 ms	30 ms	8 ms	8 ms	10 ms
Fall Time	350ms (max)	300 ms (max)	2.5 s (max)	460 ms (max)	240 ms (max)	300 ms (max)
Efficiency	0.75	0.75	0.75	0.8	0.8	0.8
Drift (8 hours)						
Voltage	0.02% of Vmax	0.02% of Vmax	0.02% of Vmax	0.02% of Vmax	0.02% of Vmax	0.02% of Vmax
Current	0.04% of Imax	0.04% of Imax	0.04% of Imax	0.04% of Imax	0.04% of Imax	0.04% of Imax
Temperature Coefficie	nt					
Voltage	0.02% of Vmax/°C	0.02% of Vmax/°C	0.02% of Vmax/°C	0.02% of Vmax/°C	0.02% of Vmax/°C	0.02% of Vmax/°C
Current	0.04% of Imax/°C	0.04% of Imax/°C	0.04% of Imax/°C	0.04% of Imax/°C	0.04% of Imax/°C	0.04% of Imax/°C
Transient Response						
Time	3 mS	3 mS	3mS	3mS	3 mS	3 mS
10 % step change	150 mV	180 mV	600 mV	150 mV	250 mV	250 mV
Voltage limit @	4507	F00\/	0001/	2001/	400)/	E001/
Series Mode	150V	500V	800V	200V	400V	500V
AC Input Operating	100 100 2400/ + 400/-> 47 (211					
Voltage Ranges	1Ø 100~240Vac ± 10% V _{LN} , 47~63 Hz					
Operating	0~40°C	0~40°C	0~40°C	0~40°C	0~40°C	0~40°C
Temperature	0~40 C	0~40 C	0~40 C	0~40 C	0~40 C	0~40 C
Dimension (HxWxD)				3.5 x 16.93 x 16.73 in	ch	
Weight	12kg / 26.43 lbs	12.1 kg / 26.65 lbs	11.2 kg / 24.67 lbs	12kg / 26.43 lbs	13 kg / 28.63 lbs	12.1 kg / 26.65 lbs

All specifications are subject to change without notice. Please visit our website for the most up to date specifications.

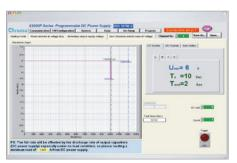
SOFTPANEL



Transient Voltage Programming



ISO 16750-2 4.5.3 Starting Profile



ISO 16750-2 4.5.1 Momentary Drop In Supply Voltage

ELECTRICAL SPECIFICATIONS -2 Model 62012P-600-8 62024P-40-120 62024P-80-60 62024P-100-50 62024P-600-8 62050P-100-100 **Output Ratings** 0~600V Output Voltage 0-401/ 0~80V 0~100V 0-600V 0~100V 0~50A 0~100A **Output Current** 0~8A 0-120A*1 0~60A 0-8A 1200W 2400W*1 2400W 2400W 2400W 5000W **Output Power** Line Regulation 0.01%+18mV 0.01%+2mV 0.01%+8mV 0.01%+10mV 0.01%+18mV 0.01%+8mV Voltage Current 0.03%+20mA 0.01%+25mA 0.01%+10mA 0.01%+12mA 0.03%+20mA 0.01%+24mA Load Regulation 0.01%+50mV 0.01%+3mV 0.01%+12mV 0.01%+18mV 0.01%+50mV 0.01%+12mV Voltage Current 0.03%+40mA 0.01%+10mA 0.01%+20mA 0.01%+28mA 0.03%+40mA 0.01%+56mA Voltage Measurement 120V/600V 8V / 40V 16V/80V 20V/100V 120V / 600V 20V/100V Range 0.05% + 0.05%F.S. | 0.05% + 0.05%F.S. Accuracy **Current Measurement** Range 20A/100A 1.6A/8A 24A / 120A 12A/60A 10A/50A 1.6A / 8A Accuracy 0.1% + 0.1%F.S. Output Noise (0 ~ 20MHz) Voltage Ripple (P-P) 580 mV 90 mV 100 mV 100 mV 780 mV 50 mV Voltage Ripple (rms) 140 mV 10 mV 10 mV 15 mV 200 mV 15 mV Current Ripple (rms) 60 mA 120 mA 30 mA 20 mA 120 mA 40 mA 110% of Vset **OVP Adjustment Range** to 110% of Vmax Slew Rate Range 0.01V - 10V/ms 0.001V - 5V/ms 0.001V - 10V/ms 0.001V - 10V/ms 0.01V - 10V/ms 0.001V - 10V/ms Voltage Current 0.001A - 1A/ms 0.001A - 2A/ms Programming Response Time (Typical) 10 ms 60 ms 10 ms Rise Time (Full & No Load) 60 ms 8 ms 8 ms 460 ms (max) 240 ms (max) 300 ms (max) 850 ms (max) Fall Time 5 s (max) 5 s (max) Efficiency 0.8 0.8 0.85 0.85 0.8 0.85 Drift (8 hours) 0.02% of Vmax Voltage Current 0.04% of Imax **Temperature Coefficient** 0.02% of Vmax/°C Voltage 0.04% of Imax/°C Current Transient Response Time 3mS 3mS 3mS 3mS 3mS 3mS 10 % step change 600 mV 150 mV 250 mV 250 mV 600mV 250 mV Voltage limit @ 800V 200V 400V 500V 800V 500 V Series Mode 3Ø 200~240Vac 1Ø 100~240Vac AC Input Operating \pm 10% V_{LL} , or 3Ø ± 10% V_{LN}, $1\emptyset \ 200~240 \text{Vac} \pm 10\% \ \text{V}_{LN}, \ 47~63 \ \text{Hz}$ 380~400Vac Voltage Ranges 47~63 Hz ±10% V_{LL}, 47~63 Hz 0~40°C 0~40°C 0~40°C 0~40°C 0~40°C 0~40°C **Operating Temperature** 176x428x566 mm / Dimension (HxWxD) 89 x 430 x 425 mm / 3.5 x 16.93 x 16.73 inch 6.93x16.85x22.28 inch

All specifications are subject to change without notice. Please visit our website for the most up to date specifications.

Note *1 : The Max. power limit of 2400W is under output 22V~40V , and see the diagram below for operating power envelope.

ORDERING INFORMATION

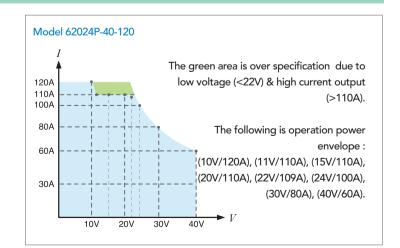
Weight

62006P-30-80: Programmable DC Power Supply, 30V/80A/600W 62006P-100-25: Programmable DC Power Supply, 100V/25A/600W 62006P-300-8: Programmable DC Power Supply, 300V/8A/600W 62012P-40-120: Programmable DC Power Supply, 40V/120A/1200W 62012P-80-60: Programmable DC Power Supply, 80V/60A/1200W 62012P-100-50: Programmable DC Power Supply, 100V/50A/1200W 62012P-600-8: Programmable DC Power Supply, 600V/8A/1200W 62024P-40-120: Programmable DC Power Supply, 40V/120A/2400W 62024P-80-60: Programmable DC Power Supply, 80V/60A/2400W 62024P-100-50: Programmable DC Power Supply, 100V/50A/2400W 62024P-600-8: Programmable DC Power Supply, 600V/8A/2400W 62024P-600-8: Programmable DC Power Supply, 100V/50A/2400W 62050P-100-100: Programmable DC Power Supply, 100V/100A/5000W A620004: GPIB Interface for Model 62000P Series

A620006: Rack mounting kit for Model 62000P Series (2U model)

A620009: Softpanel for 62000P Series

A620015: Rack mounting kit for Model 62050P-100-100 A620023: Ethernet/LXI Interface for Model 62000P Series



28 kg / 61.67 lbs

GENERAL SPECIFICATIONS

Dragramming & Massurament Baselutian					
Programming & Measurement Resolution Voltage (Front Panel)	10 mV				
Current (Front Panel)	10 mA				
Voltage (Remote Interface))	0.003% of Vmax				
Current (Remote Interface))	0.002% of Imax				
Voltage (Analog Programming Interface)	0.04% of Imax				
Current (Analog Programming Interface)	0.04% of Imax				
Programming Accuracy					
Voltage Programming (Front Panel and Remote Interface)	0.1% of Vmax				
Voltage Programming (Analog Programming Interface)	0.2% of Vmax				
Current Programming (Front Panel and Remote Interface)	0.3% of Imax				
Current Programming (Analog Programming Interface)	0.3% of Imax				
Programming Response Time					
Rise Time: For a programmed 5% to 95% step in output voltage. (Full & NoLoad)	See Electrical Specification				
Fall Time: For a programmed 95% to 5% step in output voltage.	Con Florida Condition				
(The fall time will be affected by the external loading from UUT.)	See Electrical Specification				
Vout setting (USB send command to DC Power Supply receiver)	10ms				
Measure Voltage, Current (under USB command using Fetch)	10ms				
Measure Voltage, Current (under USB command using Measure)	70ms				
Analog Programming Interface	7 01113				
Voltage and Current Programming inputs	0~10Vdc or 0~5Vdc of F.S.				
Voltage and Current monitor	0~10Vdc or 0~5Vdc of F.S.				
Isolation: Maximum working voltage of any analog programming signal					
with respect to chassis potential	70Vdc				
Auxiliary Power Supply					
Auxiliary rower supply	12)/- -				
Output Voltage	12Vdc				
Maximum current source capability	10mA				
Remote Inhibit Function (I/O)	TT				
Use to disable the output of DC Power Supply; Active Low					
DC-ON Output Signal	TT				
Indicate the output status, Active High					
Fault Output Signal					
Indicate if there is a fault/protection occurred, Active Low	TTL				
Series & Parallel operation function with Master / Slave control					
Voltage limit @ Series Mode	See Electrical Specification				
Number of DC Power Supplies allowed @ master / slave control mode	5				
Auto Sequencing Programmable Function					
Number of program	10				
Number of sequence	100				
Time Range	5ms ~ 15000S				
TTL signal out	8 bits				
TTL source capability	7 mA				
Auto Sequencing Programmable Function (Step Mode)					
Start Voltage Range	0 ~ full scale				
End Voltage Range	0 ~ full scale				
Total Run Time Range (hhh:mm:ss.sss)	10ms ~ 99 hours				
Slew Rate Control Function					
Voltage slew rate range (The fall rate will be affected by the discharge rate of the output	C El				
capacitors especially under no load condition.)	See Electrical Specification				
Current slew rate range of current	See Electrical Specification				
Minimum transition time	0.5 ms				
Remote Sense					
Line loss compensation	5V				
Line 1000 compensation	01				

All specifications are subject to change without notice. Please visit our website for the most up to date specifications.

Get more product and global distributor information in Chroma ATE APP







Search Keyword

62000P

HEADQUARTERS CHROMA ATE INC. 88 Wenmao Rd., Guishan Dist., Taoyuan City 333001, Taiwan T +886-3-327-9999 F +886-3-327-8898 www.chromaate.com info@chromaate.com U.S.A. **CHROMA SYSTEMS** SOLUTIONS, INC. 19772 Pauling, Foothill Ranch, CA 92610 T +1-949-600-6400 F +1-949-600-6401 www.chromausa.com

EUROPE CHROMA ATE EUROPE B.V. Morsestraat 32, 6716 AH Ede, The Netherlands T +31-318-648282 F +31-318-648288 www.chromaeu.com salesnl@chromaeu.com

sales@chromausa.com CHROMA GERMANY GMBH Südtiroler Str. 9, 86165, Augsburg, Germany T +49-821-790967-0 F +49-821-790967-600 www.chromaeu.com salesde@chromaeu.com

JAPAN CHROMA JAPAN CORP. 888 Nippa-cho, Kouhoku-ku, Yokohama-shi, Kanagawa, 223-0057 Japan T +81-45-542-1118 F +81-45-542-1080 www.chroma.co.jp info@chroma.co.jp

KOREA CHROMA ATE KOREA BRANCH 3F Richtogether Center, 14, Pangyoyeok-ro 192, Bundang-gu, Seongnam-si, Gyeonggi-do 13524, Korea T +82-31-781-1025 F +82-31-8017-6614 www.chromaate.co.kr info@chromaate.com

CHINA CHROMA ELECTRONICS QUANTEL PTE LTD. (SHENZHEN) CO., LTD. 8F, No.4, Nanyou Tian An Industrial Estate, Shenzhen, China T +86-755-2664-4598 F +86-755-2641-9620 www.chroma.com.cn info@chromaate.com

SOUTHEAST ASIA (A company of Chroma Group) 25 Kallang Avenue #05-02 Singapore 339416 T +65-6745-3200 F +65-6745-9764 www.quantel-global.com sales@quantel-global.com